

#### **Features**

- Catalyzed conversion varnish provides a durable moisture-resistant finish.
- Furniture-style inset construction for doors and drawers.
- One door and one right offset drawer front containing two internal drawers.
- Three-way adjustable slow-close door hinges with 110-degree opening capability for easy cabinet access.
- Optional drawer organizer (sold separately).
- Coordinates with other products in the Jute<sup>™</sup> collection.
- Wall-hung design offers a clean, streamlined look.
- Full-extension 18" depth drawers with slow-close under-mount slides for smooth opening.
- Solid wood drawers with dovetail construction.
- Door and drawer pulls are sold separately.

### Material

Solid wood and veneers.

### **Recommended Accessories**

2798

2781

K-5457 Bathroom Vanity Top

K-5423 Bathroom Vanity Top

K-5438 Bathroom Vanity Top

K-99686 Knob

K-99689 Handle

## **Optional Accessories**

99680

99679

K-99665 Framed Mirror

K-99681 Side Mount Electrical Outlets

K-99682 General Storage

K-99683 Makeup Storage

K-99684 Drawer Dividers

K-99672 Two-Drawer Bridge

K-99668 Lap Drawer

K-99676 Filler Strip

K-99001 Mirrored Cabinet

K-99007 Mirrored Cabinet

K-99009 Mirrored Cabinet

99662

99678



# Codes/Standards

CARB P2

# **KOHLER® One-Year Limited Warranty**

See website for detailed warranty information.

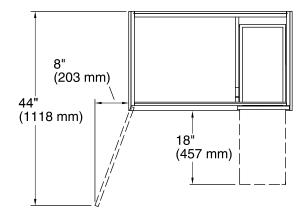
### Available Color/Finishes

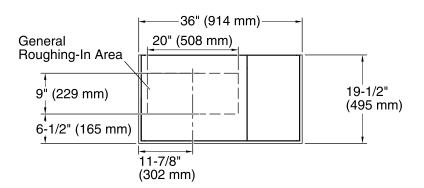
Color tiles intended for reference only.

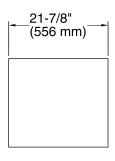
| Color | Code | Description    |
|-------|------|----------------|
|       | 1WA  | Linen White    |
|       | 1WN  | Corduroy Teak  |
|       | 1WM  | Walnut Flax    |
|       | 1WJ  | Jersey Oak     |
|       | 1WL  | Laurentil Silk |
|       | 1WK  | Satin Oak      |
|       | 1WP  | Ebony Velour   |











### **Technical Information**

All product dimensions are nominal.

Vanity type: Wall-mount

#### **Notes**

Install this product according to the installation guide.

Decorative cabinet hardware is not supplied. Refer to the KOHLER bath accessories line for recommended cabinet hardware to complement your vanity.

Select the type of fastener based upon the wall material. Two 500 lb (227 kg) minimum load bearing fasteners are recommended.