

Serif® Drop-in Bathroom Sink K-2075-1

Features

- Vitreous china.
- Drop-in.
- Oval basin.
- With overflow.
- Single faucet hole.
- Coordinates with other products in the Serif collection.
- 22-1/8" (562 mm) x 16-1/4" (413 mm) x 8-1/4" (210 mm)



K-8998 P-Trap



ADA

Codes/Standards

ASME A112.19.2/CSA B45.1 ADA ICC/ANSI A117.1

KOHLER® One-Year Limited Warranty

See website for detailed warranty information.

Available Color/Finishes

Color tiles intended for reference only.

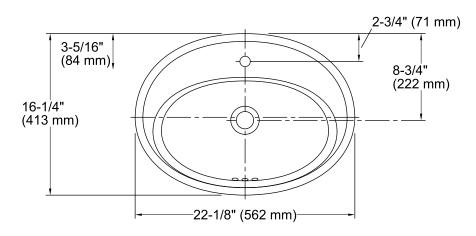
Color	Code	Description
	0	White
	96	Biscuit
	47	Almond
	NY	Dune
	95	Ice™ Grey
	G9	Sandbar
	7	Black BlackT

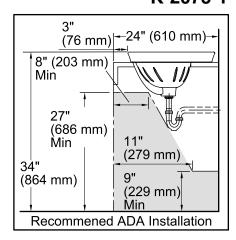


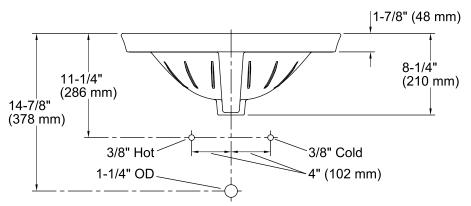


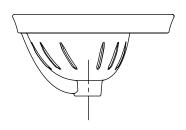
Serif® o-in Bathroom Sink

Drop-in Bathroom Sink **K-2075-1**









Technical Information

All product dimensions are nominal.

Bowl configuration: Single Installation: Drop-in

Bowl area (Only): Length: 16-7/8" (429 mm)

Width: 10-1/8" (257 mm)

Water depth: 4-7/8" (124 mm)

Number of deck holes: 1

Faucet hole(s): 1-3/8" (35 mm)
Drain hole: 1-3/4" (44 mm)

Template: 1014189-7, required, included

Notes

Install this product according to the installation instructions.

NOTICE: Countertop manufacturer or cutter must use the cut-out template provided with the product, or a current one provided by Kohler Co. (call 1-800-4-KOHLER). Kohler Co. is not responsible for cutout errors when the incorrect cut-out template is used.

ADA compliant when installed to the specific requirements of these regulations.

