



35-3/4" undermount single-bowl farmhouse kitchen

sink

K-6489

### **Features**

- Fits minimum 36" (914 mm) apron sink base cabinet
- Single bowl
- 9" (229 mm) depth provides generous workspace
- Self-Trimming® apron overlaps cabinet face for easy installation and beautiful results
- Bowl slopes toward drain to minimize water pooling
- Offset drain increases workspace in the sink and storage space underneath
- Sink drain with strainer sold separately

#### Material

- KOHLER® enameled cast iron
- Acid-resistant enamel finish

## Installation

- Cutout templates included
- Undermount

# **Required Products/Accessories**

K-6639 Sink racks for 36" Whitehaven® (Qty 2)

or

K-8799 Sink drain and strainer basket (Qty 2)

## **Recommended Products/Accessories**

K-23725 Cast iron cleaner K-23726 Drain treatment

## **Optional Products/Accessories**

K-9000 P-Trap



## Codes/Standards

ASME A112.19.1/CSA B45.2

# KOHLER® Enameled Cast Iron Kitchen and Bathroom Sink Lifetime Limited Warranty

See website for detailed warranty information.

#### **Available Colors/Finishes**

Color tiles intended for reference only.

Color	Code	Description
	0	White
	FF	Sea Salt™
	96	Biscuit
	NY	Dune
	95	Ice™ Grey
	58	Thunder™ Grey
	7	Black Black™
	TRF	Truffle

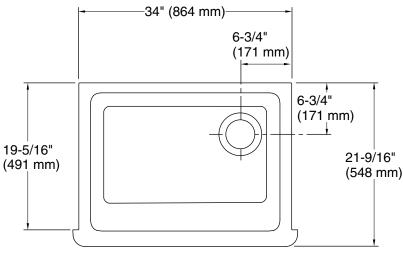


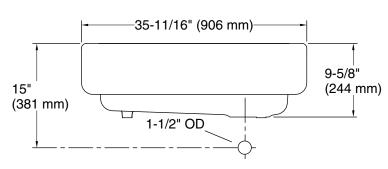


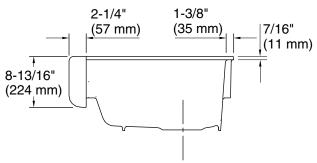


35-3/4" undermount single-bowl farmhouse kitchen sink

K-6489







#### **Technical Information**

All product dimensions are nominal.

Bowl configuration: Single

Min. base cabinet 36" (914 mm)

width:

Bowl area (Only): Length: 30-3/4" (781 mm)

Width: 18-1/16" (459 mm)

Bowl depth: 9" (229 mm)

Drain hole: 3-5/8" (92 mm)

Template: 1156910-7, required, included

1157001, required, included

# **Notes**

Install this product according to the installation instructions.

IMPORTANT! The distance from the top edge of the cabinet to the top of the cabinet door must be at least 9" (229 mm) to install this sink.

